
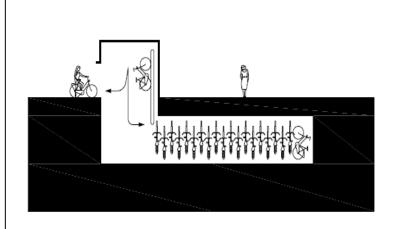


- Bicycle intake at street level
- Parking: underground, above the ground, in buildings
- Bikes are safely parked, out-of-sight
- 24h/7 accessible
- Unmanned
- Make complex areas accessible (shelter, roofs, higher levels)
- Suitable for subscribers and incidental users
- Inbound: max. 10 sec./Outbound: ca. 30 sec.
- Capacity 50-200 bikes
- Proven technology



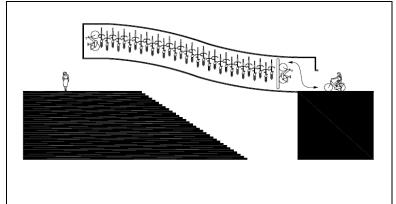








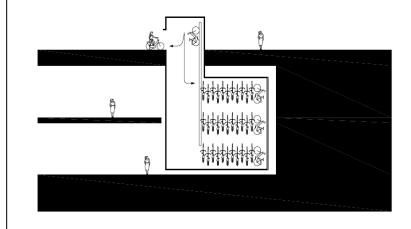




VeloMinck® Automated Bicycle Parking

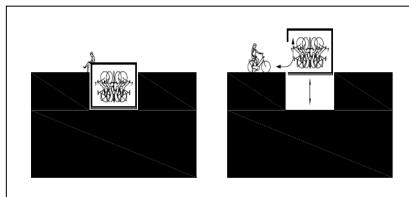




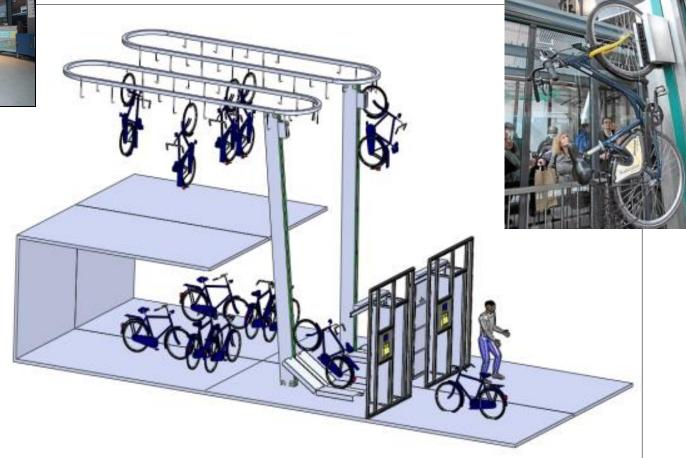














VeloMinck®Automated Bicycle Parking

